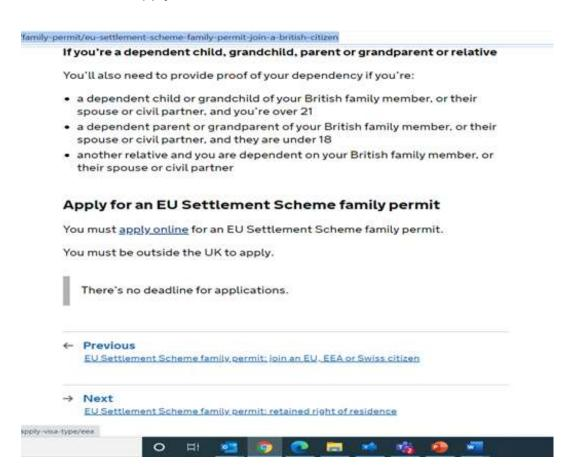


How to apply for a EU Settlement Scheme family permit

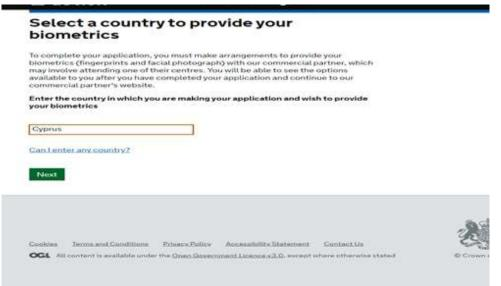
1. Log on to:

https://www.gov.uk/family-permit/eu-settlement-scheme-family-permit-join-a-british-citizen

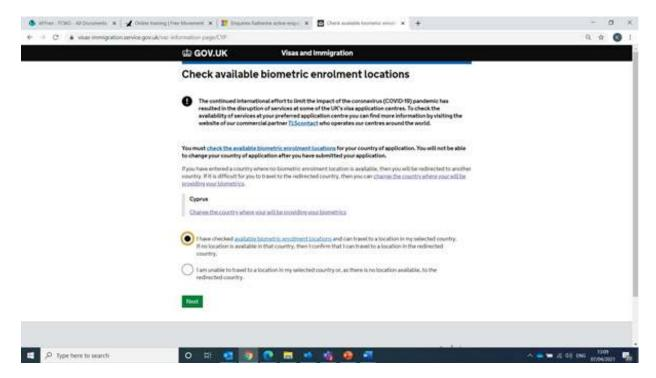
2. Scroll down and click on 'apply online'.



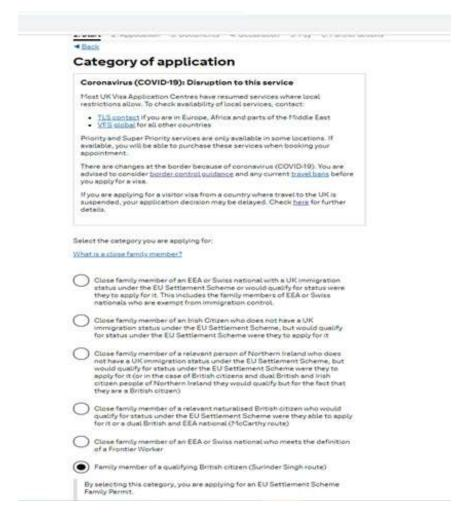
3. Select the country you are currently living in and click 'next'.



4. Select the first bullet point and click 'next'.



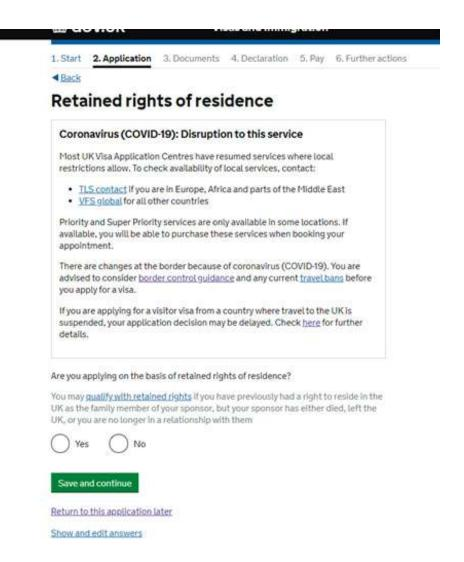
- 5. Scroll down and click on 'Apply now'.
- 6. Register an email address and password
- 7. Under Category of application, select Family member of a qualifying British citizen



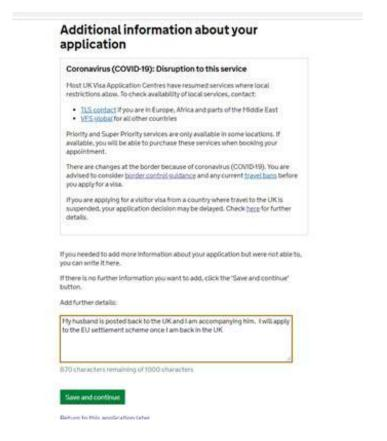
8. Continue through the form and answer all the questions



- 10. Continue to answer questions about your relationship.
- 11. Under Retained Rights of Residence select No



12. Under Additional information about your application, answer as below:



Documents

You will need to provide a copy of:

- Your passport
- A copy of your soldier's passport
- A letter from your unit to confirm that your soldier has been working in the country
- Your marriage certificate or proof of a durable relationship. For information about durable
 partnerships and how to prove them, refer to the webpage https://aff.org.uk/advice/foreigncommonwealth/eu-nationals/
- Proof that you have been living together in the country, the address and for how long (this
 could be included in the unit letter).

Next steps

- You will be able to upload these documents for free on the visa application centre website
 after you have submitted your application.
- You will then be able to book an appointment at the nearest visa application centre.
- The application is free, however, you will be required to pay for an appointment to have your biometrics taken.
- You will also have to pay if you wish to retain your passport